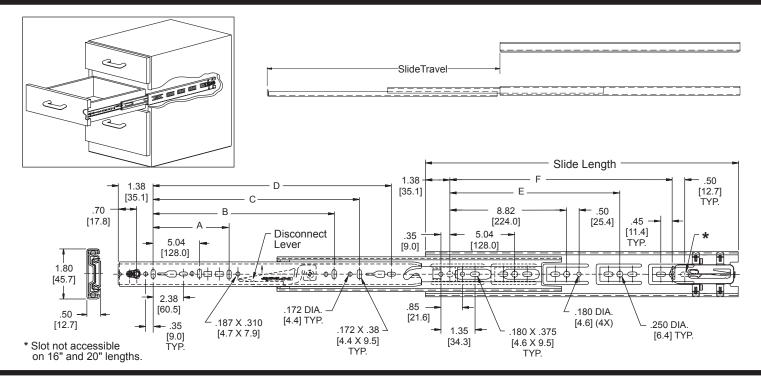


MODEL 3832CHDSC **→ Cam**

Vertical CAM Adjustment
Heavy-Duty Self-Close
Stay-Close
Optional Face Frame Brackets

APPLICATIONS: Use when a stay-close and stronger self-closing action is required as in industrial workstations, residential and kitchen cabinetry, casework, and medical emergency carts*. Not intended for lateral file drawer applications. **This product is covered by U.S. (6,145,945) and various foreign patents issued and/or pending.**



Finish Clear electroplate (C) or black electroplate (CB) * finish

Load Slides rated at 100 lbs [45 kg]

per pair +

Length 12"–28" [254 mm–711 mm]

Detent Force 6–9 lb. [2.7–4.1 kg.] per slide

Side Space 50" (+ .031 -0.00)

[12.7 mm] (+ 0.8 -0.0)

Travel See chart

Height 1.80" [45.7 mm]

Disconnect Handed lever disconnect

Mounting Side; optional brackets for face

frame mounting

Features Drawer member vertical cam

adjustment. Silenced open and closed. Self-close and stay close action eliminates bounce back and

drawer creep.

1									
Part Number	Slide Length	Slide Travel	Α	В	С	D	E	F	G
3832-C12HDSC	11.81 [300]	11.25 [286]				9.09 [231]			
3832-C14HDSC	13.78 [350]	14.00 [356]				11.06 [281]			
3832-C16HDSC	15.75 [400]	16.00 [406]				13.03 [331]	11.34 [288]		
3832-C18HDSC	17.72 [450]	18.00 [457]		12.60 [320]		14.99 [381]	12.60 [320]		
3832-C20HDSC	19.69 [500]	20.00 [508]				16.96 [432]	15.12 [384]		
3832-C22HDSC	21.65 [550]	22.00 [559]		16.38 [416]		18.93 [481]	16.38 [416]		
3832-C24HDSC	23.62 [600]	24.00 [610]	8.82 [224]	16.38 [416]		20.90 [531]	13.86 [352]	18.90 [480]	18.90 [480]
3832-C26HDSC	25.59 [650]	26.00 [660]	8.82 [224]	16.38 [416]	21.42 [544]	22.87 [581]	13.86 [352]	20.16 [512]	20.16 [512]
3832-C28HDSC	27.56 [700]	28.00 [711]	8.82 [224]	11.34 [288]	16.38 [416]	21.42 [544]	13.86 [352]	21.42 [554]	21.42 [554]

NOTE: Drawer width should not exceed slide length.

NOTE: For optimal performance, make drawer 1-1/16" [27.0 mm] less than cabinet opening.

NOTE: Slides may not function properly if side space is less than .50" [12.7 mm].

^{*} A lateral file drawer is wider than it is deep.

H Minimum order quantities may apply.

Load rating based on 18" slides mounted in a 16" wide drawer.

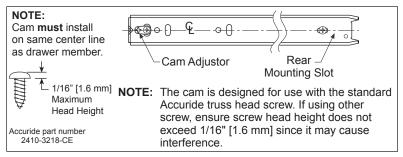
Installation Instructions

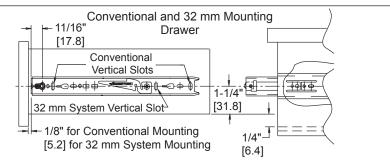
Install Cabinet Member

- Separate slide members by simultaneously lifting up the left hand 1 disconnect lever and pushing down the right hand lever
- 2. Install cabinet (large) member first. For applications with an overlay drawer front, refer to Figure 1 for conventional mounting and Figure 2 for 32 mm System mounting. For applications with an inset drawer front, set the slide back the thickness of the drawer front plus 1/8" [3.2 mm].

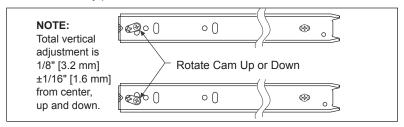
Install Drawer Member

Install the drawer member with a screw through the cam adjuster and through a hole or slot at the rear.

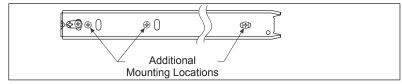




- 4. Make sure the ball bearing retainers in the cabinet side are fully forward. Install drawer into cabinet. Close the drawer.
- Open drawer and rotate the cam with a Phillips or Pozi screwdriver 5. to vertically position the drawer in relation to the cabinet.

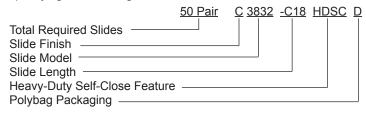


6. Install additional set screws to secure. NOTE: Install drawer pulls or knobs after set screws are in place.

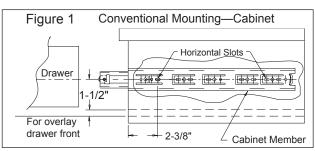


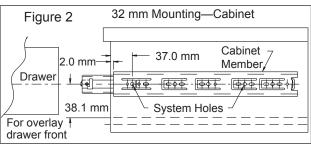
Slide Ordering Instructions

Complete your slide order for Accuride models 3832CHDSC by specifying the following:



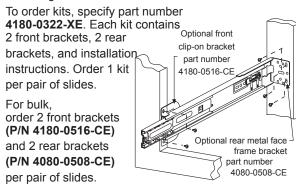
Copyright © 2003 Accuride International Inc. 3700-1112(9467)-MK574-R3-0607





Optional Face Frame Brackets

Face frame brackets are ordered as a kit or in bulk. Brackets are available in clear zinc finish only. Mounting screws are not included.



Packaging

Distributor (D) Pack: All lengths are packaged 10 pair per box. Polybag includes one pair of slides with

Bulk (P) Pack: All lengths are packaged 10 pair per box. Slides and screws are ordered and packaged separately.

Specifications

Slide members and ball retainers: Cold rolled steel Ball bearings: Carburized steel

Note: Specifications, materials, prices, terms, and delivery are subject to change without notice.



ACCURIDE INTERNATIONAL INC.

12311 Shoemaker Avenue Santa Fe Springs, CA 90670

TEL (562) 903-0200 FAX (562) 903-0208

www.accuride.com

Manufacturing, Engineering, and Sales

United States • Germany • Japan • Mexico • United Kingdom • China

Copyright © 2003 Accuride International Inc. 3700-9467(1112)-MK095-R3-0607